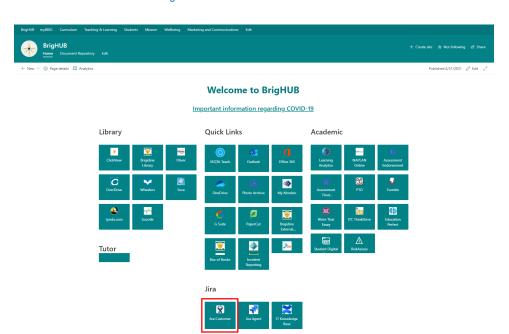
Viewing your tickets

Use these instructions to view your tickets submitted to the service desk.

Instructions

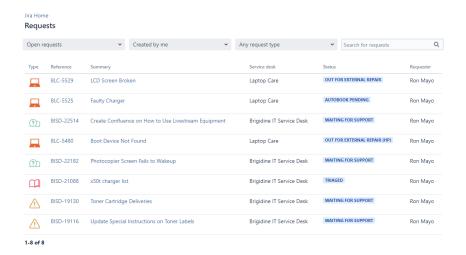
1. Click the JIRA Customer link on BrigHub.



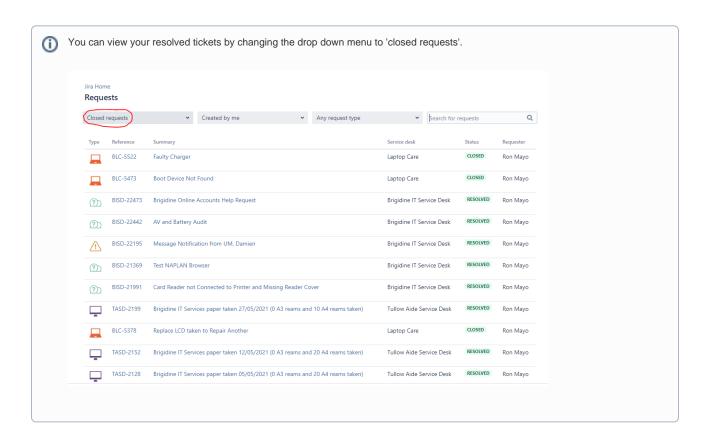
2. On the upper right corner click on Requests and select My Requests from the drop down.

And word or service Desk
Brigidine IT Service Desk
Witcome
Brigidine IT Service Desk

3. The following screen will appear, click on the highlighted reference to view the ticket.



Powered by 👉 Jira Service Desk



Related articles

- Responding to your tickets (Email)
- Set up Autofill on Web Forms in Jira
- Viewing your tickets
- Responding to your tickets (Browser)
- Getting to know the ticket system